

800-488-8177



If you need to contact Customer Service		
For immediate assistance, o Phone: Fax: Email Technical Service: Email Sales & Support:	contact Insight Vision. 600-488-8177 262-268-9950 linda@insightvisioncameras.com bob@insightvisioncameras.com	
Web Inquiry:	www.insightvisioncameras.com	
Please complete the following Serial Number:	ng information for future reference:	
Date of Purchase: Place of Purchase:		
	back of the unit. Retain this User's ot as a permanent record of your eft, fire or warranty service.	

800-488-8177



TABLE OF CONTENTS

Warranty

System Overview

System Package

System Power-Up

Windows Apps

MP4 Recording Operation

OSD App

Reel Functions

Pendant Controls

Technical Specifications

FAILURE TO FOLLOW THESE PROCEDURES MAY INVALIDATE ANY WARRANTY CLAIM AND WARRANTY COVERAGE WILL NOT BE GRANTED.



800-488-8177

<u>Warranty:</u>

Insight | Vision warrants to the first purchaser that should any of its products prove to be defective in material or workmanship in normal use, within one **(1)** year from the date of delivery, Insight | Vision will, at its exclusive option, repair, replace or exchange the product or any of its parts.

nsight VISION

THIS WARRANTY IS SUBJECT TO THE FOLLOWING LIMITATIONS:

- 1. This warranty does not apply to any product which has been subject to accident, negligence, alteration, abuse, misuse, overload, repair by anyone other than Insight | Vision or its authorized representatives, or not maintained in accordance with the manufacturer's suggested maintenance schedule.
- 2. This warranty applies only to components manufactured by Insight | Vision. The appropriate manufacturer's warranty, if any, shall apply to components not manufactured by the company.
- 3. This warranty does not apply to flex-link connectors, rod, LED light rings, cable, rollers, Orings, tires and skids, or other parts, which are considered consumable. The replacement of these items is part of normal product maintenance.
- 4. This warranty shall not apply if the products are used or operated in any manner not consistent with their intended purpose.
- 5. This warranty is limited to repair or replacement of defective products and parts during the warranty period, and shall be the exclusive remedy. Insight | Vision shall in no event have any other obligation or liability of any nature arising from the breakdown, malfunction, defect or other failure of the product, including, without limitation, any liability for service, maintenance, repairs, personal injury, property damage, loss of profits, loss of use or other consequential damages.
- 6. Any action for any claimed breach of this warranty shall be brought within one (1) year from the date of delivery of the product.
- 7. The purchaser must return the defective product, part or component to Insight | Vision, 600 Dekora Woods Blvd. factory in Saukville, WI 53080 at the purchaser's expense, properly and adequately packaged, with insurance and transportation pre-paid. Insight | Vision will either repair or replace the defective product, part or component, at its option, and will return it to the purchaser at the customer's expense. In no event shall Insight | Vision will endeavor to effect appropriate repairs in the shortest time practical, with respect to the customer having beneficial use of their equipment.
- 8. Insight | Vision neither assumes nor authorizes any person to assume any other liability or make any other warranty in connection with the products.
- 9. THIS WARRANTY IS EXPRESSLY GIVEN IN LIEU OF ALL OTHER WARRANTIES EXPRESSED OR IMPLIED. INSIGHT | VISION EXPRESSLY DISCLAIMS ANY OTHER WARRANTY, INCLUDING, WITHOUT LIMITATION, ANY WARRANTY OF MERCHANTABILITY OR FITNESS FOR A PARTICULAR PURPOSE. REGARDING THE SOFTWARE, INSIGHT | VISION DOES NOT WARRANT, GURANTEE OR MAKE ANY REPRESENTATIONS REGARDING THE USE OR THE RESULTS OF THE USE OF THE SOFTWARE IN TERMS OF ITS COREECTNESS, ACCURACY, RELIABILITY, CURRENTNESS OR OTHERWISE. THE ENTIRE RISK AS TO THE RESULTS AND PERFORMANCE OF THE SOFTWARE IS ASSUSMED BY YOU.

800-488-8177



System Overview:

Thank you for purchasing the Insight | Vision IRIS Pan & Tilt crawler system. Reading the documentation will help you make the most of your equipment.

GENERAL SPECIFICATIONS:

The Integrated Remote Inspection System is a compact & portable unit that incorporates a motorized/self-propelled robotic crawler, motorized drum for rewind of the mini coax cable, pan and tilt camera head, 10" touch-screen, multiple recording options and operates on Windows Apps. Standard inspection range is from 6" inch diameter to 12" inch diameter (Up to 18" with an additional wheel set).

SYSTEM MAINTENANCE REQUIREMENTS:

insight VISION

The following maintenance procedures are recommended for all Insight | Vision I.R.I.S Systems. Standard warranty policy dictates that components and accessories subject to wear and tear are not covered under the One (1) year warranty. Therefore we strongly recommend that all systems be maintained according to the following procedures. Please be advised that Insight | Vision will not allow warranty coverage for these items if these procedures are not followed.

RECORDING OPTIONS:

The IRIS system incorporates multiple ports for recording options. These ports have no moving parts or recording heads so they do not require a cleaning device. However, if water, dirt or dust become present in these connectors due to extreme conditions in the field, owners/operators will be responsible for the cleaning of these connector/port areas using a Q-tip or other non-abrasive cleaning tool to remove the debris before inserting a USB memory stick.

Operating the IRIS Control Panel:

Warning: All Insight | Vision's IRIS Control units are not water proof. Insight | Vision assumes no liability for any water damage, caused directly or indirectly, by improper usage of the system. Damage to the system components, the internal mother board, and injury to you may result if water is applied to the IRIS Control Panel.

Water damage will not be covered under warranty, and may be cause for voiding of the warranty.

System Overview: (Continue)

insight VISION

IRIS MAINLINE FEATURES:

PAN & TILT CRAWLER:

- Fully automatic and integrated tractor power supply
- Tractor free-wheels when in rewind mode
- Do not "drive" the tractor back while trying to rewind
- High intensity lateral lights

MINI COAX CABLE:

- The drum reel holds 600 ft., 75 ohm video coax cable
- Finished OD .35" +/- .006"

WHEEL SETS:

· Provided wheel set options to get into larger or smaller pipe size

OPERATING SYSTEM:

- Operates on Window 7 Professional 64 bit system
- Main Window Apps will be available on the desktop
- 500GB of Solid State Drive (SSD) with built-in Wi-Fi Adapter

10" TOUCH-SCREEN:

- Resistive Touch screen works with gloves
- Use stylus for functionality usage. (Using sharp or hard object may scratch the screen)

DISTANCE-COUNTER

- Level wind with attached counter
- Electro-mechanical counter 100 pulses per foot
- Accurate footage readout to +/- 1%, Bi-directional reading to + or 999.9
- Direct mounting level wind

RETRACTABLE HANDLE:

• Telescopic handle and large wheels for easy portability

TEXT-WRITER:

- Digital onscreen keyboard
- External keyboard capable

RECORD OPTIONS:

 Records to removable USB, Internal Hard drive (500 GB), SanDisk

MOTORIZED REEL:

- · Auto-feed/ Rewind capable as well as rewinding the crawler
- Motorized drum shall have the function of allowing the cable to be rewound at the same speed as the crawler to avoid running over the cable





800-488-8177

800-488-8177



System Package:

What's included with your system:

- ➢ IRIS USER MANUAL
- > MOTORIZED REEL (w/ extendable rear handle)

insight VISION

- > PAN & TILT CRAWLER
- > POWER CABLE
- > PENDANT CRAWLER CONTROL
- > SMALL & MIDI WHEEL SET (installed)
- > LCD REMOTE (touch screen monitor)
- > ALLEN WRENCH (strain relief tightening)
- > SUNSHADE
- > RAIN COVER

Optional Accessories:

- > PNEUMATIC WHEELS
- LOWERING HOOKS
- > 8 GB FLASH DRIVE

Replacement Parts:

- > SUNSHADE
- > RAIN COVER
- > HAND CONTROLLER
- > PNEUMATIC WHEELS
- > CAMERA NOSE CONE
- > SIDE PANEL
- > REMOTE CONTROL FOR LCD
- > MOTORIZED REEL WHEELS
- > 15 FOOT POWER CORD
- > FUSE (SPARE)
- > ALLEN WRENCH
- > STRAIN RELIEF KIT

We shipped your new camera unit in a shipping crate, it is strongly suggested to keep this crate in your possession in case your unit needs to be returned for any kind of service.



(Follow these steps before powering up the unit)

1. Plug in your power cable in the back of the unit with external power outlet.

insight VISION



800-488-8177




- 2. Plug in the pendant control in the front panel.
- 3. Connect the crawler to the mainline cable receptacle.





- 4. Tighten your strain relief clamp using the provided Allen wrench.
- 5. Set your camera height to desired pipe diameter.



- 000
- 6. Switch power toggle on back of the unit to the on position.
- 7. Press the power button on the face of the unit.





8. Additional power outlet for external device.

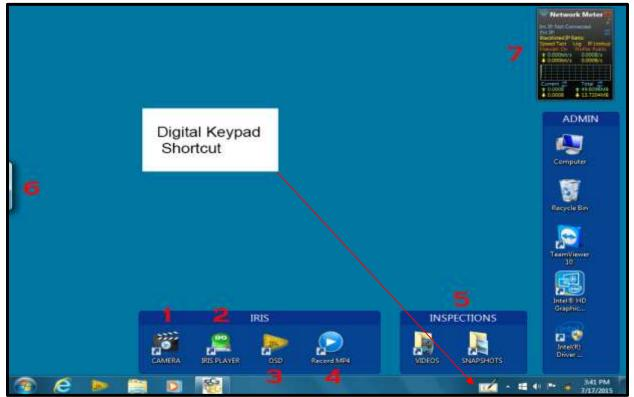
800-488-8177



Windows Apps:

insight VISION

(Main Touch Screen on Your System)



Windows Apps Specs:

1. CAMERA APP:

• Use this app to launch your camera, and here is where you can take snap shots as well.

2. IRIS PLAYER APP:

• This is an extra app icon, your videos from your inspections default and play from here.

3. OSD (Text-Writer) APP:

Use this app to do all of your text-writing and data entry for your video inspections.
This app will automatically launch with the camera app

4. RECORD MP4 APP:

0

• Use this app to do your recording in a smaller Mpg4 file format.

This app will automatically launch with the camera app

5. VIDEOS & SNAPSHOTS APP:

- Use this app to access all your recordings and still pictures.
 - The system will default to your videos and snapshots to these folders on your desktop.
 - Simply drag and drop to your intended storage device (USB or SD).

6. DIGITAL KEYBOARD:

Use this app to access your digital keypad for text-writing.

7. ADMIN APPS / NETWORK METER:

.

• Shows your network speed and IP Address.

MP4 Recording Operation:

insight VISION





Record Apply		
Source Type Video & Audio Video Only	File Format H264 OMPEG4	Video System NTSC O PAL
Audio Source	Size Bit	rate
Record Filename		2500 kbps

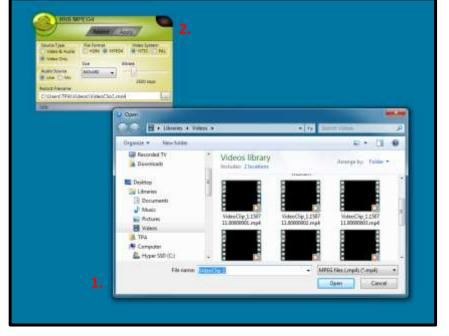
1. Open up the CAMERA app by double-clicking the icon.

800-488-8177

- Automatically, the CAMERA app, the IRIS MPEG4 recording App, and the OSD App (IRIS Inspection System) for text-writing will launch.
- *Important* Some Apps maybe hidden behind other apps when launched, simply drag and arrange accordingly.
- When MP4 Record app is first run, opened, and/or loaded. You must open the settings dialog by clicking on Settings.
- 5. The settings are all at the proper defaults, only advanced users will need to change them based on application needs. To produce smaller files the size can be reduced to 320x240 pixel by using the pull down selection in the size window.
- Generally the default is set for most reasonable quality vs size.

MP4 Recording Operation (Continue):

insight VISION



IRIS MPEG4

Idle

 The location and name of the video clips can be changed by typing in to the File name field or by selecting the drop-down box at the right side of the line.

800-488-8177

- Once finished with your proper settings, you must click, "Apply".
- Once applied you are set for the duration and ready to record your inspection.

- Once you click on, "Record", you will see the red box.
- While recording the meter will show you the amount of disk space is being used.
- When you wish to stop, press the Red Box. There is no, "Pause" function. Files can be spliced later in any number of video editors such as the ones that comes with Windows.
- IRIS MPEG4

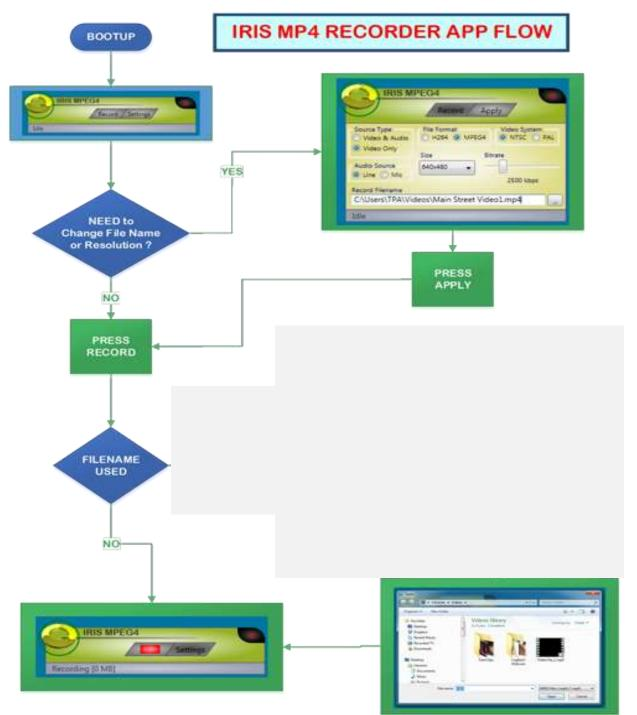
Record /

Settings

800-488-8177

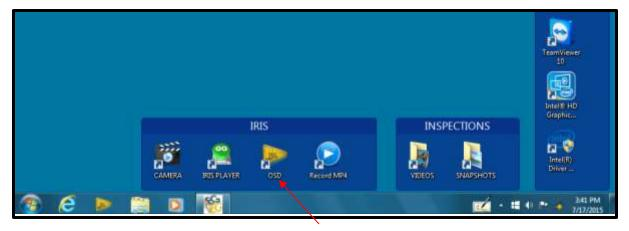
Reference Only Set-Up Diagram:

însîght VISION





insight VISION



User ID Job ID	Run 1 Run 2 Exit	
Comp		
Addr:	1	
Pho		
Cont		
Email:	4	
and the second s	1	
	-	
Other	-	
Other		



A. OSD (Text-Writer) APP

Complete these fields prior to starting your recordings, scroll through to capture in your video

800-488-8177

1. User ID Tab

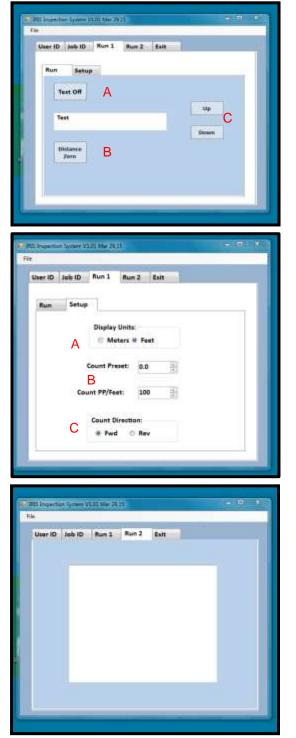
• This is where you will put all of the proper information you want to show on the front of the screen. This will be your on screen data to be captured in your inspections

2. Job ID

• This is an additional tab to use and capture data in your inspections

OSD (Text-Writer) App: (Continue)

insight VISION



1. Run 1/2:

- A. Text ON/OFF
 - To allow text to be captured in your video

800-488-8177

B. Distance Zero

 Reset your on screen distance counter

C. Up/Down

 Move distance counter up and down on your screen

2. Setup:

- A. Display Units:
 - Show the distance in meters or feet
- B. Count Preset:
 - Set Zero Offset
- C. Count direction:
 - Forward or Backward

- 3. Exit:
 - A. Closes the OSD text writer
 - B. Saved the previous text.

800-488-8177



insight VISION

Reel Functions:



Front Panel Controls:

- 1. ON/OFF Power button
- 2. Video Monitor IR Sensor
- 3. USB Ports
- 4. Pendant Crawler Plug In for Pan & Tilt Control
- 5. Emergency Stop- be sure this is in the out position before start-up. Unit shuts down power to system
- Reel Speed Control auto pay out as well as bringing the crawler back (To bring the crawler back with the reel using the pendant control tap the crawler in reverse to dis-engage the crawler)

PLEASE NOTE When using reel speed control auto assist out you will need to be aware of the speed of the reel in conjunction with running the crawler out, this is not synchronized action. If you stop moving the crawler forward, you also need to stop the auto pay out on the reel speed control.

- 7. Reel Direction Toggle auto pay out as well as bringing the crawler back
- 8. LCD Touch Screen

800-488-8177

Pendant Controls:

To bring the crawler back you will use the reel. On the pendant control tap the crawler in reverse to dis-engage the crawler.

însîght VISION

- 1. Tractor Speed Control
- 2. Camera Light Control
- 3. Pan Control
- 4. Tilt Control
- 5. Drive Control





800-488-8177

Technical Specifications:

Transporter:

- Six-wheeled crawler with all-wheel drive
- Three available wheel sets for various pipe size ranges

insight VISION

- Pipe diameter 6" to 12" (Up to 18" with additional wheel set)
- Tractor operates via pendant speed and direction controls
- High grip polymer rubber tires for demanding conditions and terrain
- Leak/pressure test valve/port
- Hardened helical final drive gears
- Easy/rapid wheel change with single retaining nut per wheel
- Weight of transporter is 35 lbs.
- Transporter dimensions is 19"L x 3.5"H x 5"W
- 9 High-Intensity LED lateral lights

Motorized Cable Drum:

- Motorized Reel rewind and payout
- Variable speed 110 volt video cable retrieve and payout
- Automatic freewheel drum clutch
- Standard 600' per system with longer lengths optional
- Tangential measuring wheel system
- Quadrature encoder, 100 pulses per foot
- Footage accurate to +/- 1% of reading
- On-screen distance display in feet or meters
- Direct driven level wind system linked to drum movement to level wind cable
- Reel weight is 150 lbs.
- Reel dimensions is 29"H x 20"W x 21"D
- Reel is splash resistant with cover
- Reel power 110 volts (Approx. 800 watts) 240V optional

Control Panel:

- Screen is 10" color High Resolution LCD touchscreen
- Digital On-screen Text Enable with External HDMI Port
- Wireless "N" speed connectivity with Interface includes Wireless Remote Access Wi-Fi
- Operates on Windows 7 x 64 bit Professional
- External recordings to USB and SD

Camera Specs:

- Video System (NTSC or PAL Mode)
- Camera Pan & Tilt is 360 degree rotation by 180 degree pan
- Fixed focus at 6 through 24 inch
- Camera head height adjustable for various size pipes
- Impact resistant and replaceable polycarbonate dome
- Video system is NTSC or PAL Mode
- Resolution is 640 x480 pixels
- Hi-intensity LED's provides pipe illumination
- Imager sensitivity is 1 Lux

800-488-8177





Our goal continues to be focused on providing one of the highest quality, best designed and user-friendly systems offered on the market. We also realize that all we do will amount to nothing without satisfied customers. We ask that you continue to work with us to help evolve our product into one of the absolute best portable systems available. We are always open to constructive ideas that will help us move forward with any or all of our products.

We also ask that you do your part in this relationship by striving to properly maintain and take care of your camera system just as you would an automobile or any other tool. It is a proven fact that any item that is properly maintained will last much longer and provide a much greater opportunity for a good return on investment.

Sincerely,

Steve Napoleon President

SERVICE MANAGER:Linda MoeEMAIL:linda@insightvisioncameras.comPRODUCTION ENGINEER:Peter ChandlerEMAIL:peter@insightvisioncameras.comSALES MANAGER:Bob MasseEMAIL:bob@insightvisioncameras.com